



Date:



Oct 14, 2020

中国认可 国际互认 检测 **TESTING CNAS L0327**

Test Report Number: SZHH01490023

Applicant: MEIZHOU SPOTON SPORTS EQUIPMENT

TECHNOLOGY CO., LTD NO.1, LIANGNENG ROAD EAST, NO. 206 NATIONAL HIGHWAY, HIGH-TECH INDUSTRY PARK, SHEJIANG TOWN, MEI COUNTY. MEIZHOU CITY, GUANGDONG PROVINCE, CHINA

Attn: NANCY

Sample Description:

Four (4) pieces of submitted sample said to be : Item Name Bike Helmet. Item No. R05. XS 51-55cm. Size Shell PC Material for Helmet Liner EPS

Manufacturer Meizhou Spoton Sports Equipment Technology Co., Ltd.

Country of Origin

Date Sample Received Sep 16, 2020.

Testing Period Sep 16, 2020 ~ Oct 14, 2020.



Tests conducted:

As requested by the applicant, refer to attached page(s) for details.











Test Report Number: SZHH01490023

Conclusion:

Tested sample Submitted helmets Standard EN 1078:2012+A1:2012 Standard Specification for Helmets Worn by Users of Pedal Cycles, Skateboards and Roller Skates

Result Pass

Authorized by: For Intertek Testing Services Shenzhen Ltd.

Andy, Fu Bo Title: Supervisor

CNAS Approved Signatory

Page 2 of 12

1号楼3、4、5层及1楼西侧半层和3号楼整栋1-5层









Test Report Number: SZHH01490023

Tests Conducted

1 Standard Specification for Helmets Worn by Users of Pedal Cycles, Skateboards and Roller Skates

As per EN 1078:2012+A1:2012: standard specification for helmets worn by uses of pedal cycles, skateboards and roller skates.

Number of samples tested: Four (4) sets.

Helmets size: 51-55cm

Test headform: E

Intertek Testing Services Shenzhen Ltd.

深圳天祥质量技术服务有限公司

Clause	Test Items	Result
4.1	Materials For those parts of the helmet coming into contact with the skin, the material used should be known not to undergo appreciable alteration from contact with sweat or with substances likely to be found in toiletries. Materials shall not be used which are known to cause skin disorders.	
4.2	Construction The helmet normally consists of a means of absorbing impact energy and means of retaining the helmet on the head in an accident. The helmet should be durable and withstand handling. The helmet shall be so designed and shaped that parts of it (visor, rivets, ventilators, edges, fastening device and the like) are not likely to injure the user in normal use. NOTE Helmets should: - have low weight; - be ventilating; - be easy to put on and take off; - be usable with spectacles; - not significantly interfere with the ability of the user to hear traffic noise.	Р
4.3	Field of vision When tested in accordance with 5.7 there shall be no occultation in the field of vision bounded by angles as follows (see Figure 1 in EN 1078:2012+A1:2012): - horizontally: min. 105° from the longitudinal vertical median plane to the left and right hand sides; - upwards: min. 25° from the reference plane; - downwards: min. 45° from the basic plane.	P (Horizontally: >105° Upwards: >25° Downwards >45°)



Tel:+86755 26020111 Fax:+86755 35377118\9









Test Report SZHH01490023 Number:

Tests Conducted

Clause	Test Items	Result
4.4	Shock absorbing capacity The helmet shall give protection to the forehead, rear, sides, temples and crown of the head. When tested in accordance with 5.3 and 5.4 the peak acceleration shall not, for each impact, exceed 250 <i>g</i> for the velocity of 5,42 (+0.1, 0), m/s on the flat anvil, and 4,57 (+0.1, 0)m/s on the kerbstone anvil.	P (See appendix)
	NOTE These are theoretically equivalent to 1 497 mm and 1 064 mm drop heights respectively.	
4.5	Durability After being tested the helmet shall not exhibit damage that could cause significant injury to the wearer (sharp edges, points).	P (No damage & significant injury)
4.6	Retention system	
4.6.1	General Means shall be provided for retaining the helmet on the wearer's head. All parts of the retention system shall be securely attached to the helmet.	Р
4.6.2	Chin strap The chin strap shall not include a chin cup. Any chin strap shall be no less than 15 mm wide (W). Chin straps may be fitted with means of enhancing comfort for the wearer.	P (W:15.4mm)
4.6.3	Fastening device Any retention system shall be fitted with a device to adjust and maintain tension in the system. The device shall be capable of adjustment so that the buckle does not sit on the jaw bone.	Р
4.6.4	Colour No part of the retention system shall be coloured green.	P (Black)
	NOTE It is recommended that the opening mechanism be marked with red or orange colour.	
4.6.5	Strength When tested in accordance with 5.5, the dynamic extension of the retention system shall not exceed 35 mm and the residual extension shall not exceed 25 mm. For this purpose, extension includes slippage of the fastening device. Damage to the retention system shall be accepted provided that the above requirements are met.	P (See appendix)
	NOTE In this test, slippage of the fastening device can be measured and recorded separately from other contributions to the extension but this is for information only and is not subject to a separate requirement.	



1 号楼 $3 \cdot 4 \cdot 5$ 层及 1 楼西侧半层和 3 号楼整栋 1-5 层









Test Report Number: SZHH01490023

Tests Conducted

Clause	Test Items	Result
4.6.6	Effectiveness When tested in accordance with 5.6 the helmet shall not come off the headform.	P (Did not come off)
4.6.7	Ease of release Following the strength test in accordance with 5.5 and with the load still applied, it shall be possible to open the release system with one hand.	P P
5.2	Inspection and determination of mass Inspect the helmet to ascertain whether it is suitable for its intended purpose and fulfils the general requirements in 4.2.	
	Determine the mass of the helmets of the same size submitted for testing. Calculate and record the mean value in g rounded off to the nearest 10 g, stating the size of the helmet.	
6	Marking Each helmet shall be marked in such a way that the following information is easily legible by the user and is likely to remain legible throughout the life of the helmet: a) number of this European Standard; b) name or trademark of the manufacturer; c) designation of the model; d) designation, which shall be one or more of the following: Helmet for pedal cyclists, skateboarders or roller skaters; e) size or size range of the helmet, quoted as the circumference (in centimeters) of the head which the helmet is intended to fit; f) weight of the helmet (the average mass in grams determined according to 5.2); g) year and quarter of manufacture; h) following text: "Warning! This helmet should not be used by children while climbing or doing other activities when there is a risk of strangulation/hanging if the child gets trapped with the helmet." In addition, if the helmet has components made of material which are known to be adversely affected by contact with hydrocarbons, cleaning fluids,	P
	paints, transfers or other extraneous additions, the helmet shall carry an appropriate warning. If there is a consumer sales packaging, the information specified in a), b), d) and h) shall also be given on that package. The text shall be of minimum	NA
	font size 12.	











Test Report Number: SZHH01490023

Tests Conducted

Clause	Test Items	Result
7	Information supplied by the manufacturer	Р
	With every helmet, clear information in the language of the country of sale	
	shall be given as follows:	
	a) that the helmet can only protect if it fits well and that the buyer should try	
	different sizes and choose the size which feels secure and comfortable on the head;	
	b) that the helmet should be adjusted to fit the user, e.g. the straps	
	positioned so that they do not cover the ears, the buckle positioned away	
	from the jawbone and the straps and buckle adjusted to be both comfortable and firm;	
	c) how the helmet should be positioned on the head to ensure the intended	
	protection is provided (e.g. hat it should be placed so as to protect the forehead and not be pushed too far over the back of the head);	
	d) that a helmet cannot always protect against injury;	
	e) that a helmet subjected to a severe impact should be discarded and	
	destroyed;	
	f) a statement of the danger of modifying or removing any of the original	
	component parts of the helmet other than as recommended by the	
	manufacturer, and that helmets should not be adapted for the purpose of	
	fitting accessories in a way not recommended by the manufacturer.	

Abbreviation : P = Pass; NA = Not Applicable

Appendix:

Section 5.2 - Inspection and determination of mass

Sample No.	Mass (g)
1	257.9
2	254.4
3	255.2
4	257.1
Average(rounded off to nearest 10g)	256.1(260)



Tel:+86755 26020111

www.intertek.com

Fax:+86755 35377118\9 www.intertek.com.cn









Test Report Number: SZHH01490023

Tests Conducted

Section 4.4–Shock absorbing capacity Ambient temperature at time of test: 22.0°C

Sample No.	Environment Impact	Test anvil	Location Impact	Velocity (m/s)	Peak (Gn)	Compliant
1	High	Kerbstone	Right	4.57	107.8	Pass
		Flat	Front	5.47	201.9	Pass
2	Low	Flat	Left	5.51	201.0	Pass
2		Kerbstone	Rear	4.60	129.5	Pass
3	Artificial ageing	Kerbstone	Front	4.57	111.4	Pass
		Flat	Rear	5.48	209.2	Pass

Section 4.6.5-Retention system strength

Sample No.	Dynamic extension (mm)	Residual extension (mm)	Compliant
2	11.2	7.2	Pass
3	11.3	8.3	Pass

Photos for reference:





Tel:+86755 26020111 Fax:+86755 35377118\9

www.intertek.com.cn

www.intertek.com








Test Report SZHH01490023 Number:

Tests Conducted





1号楼3、4、5层及1楼西侧半层和3号楼整栋1-5层

Tel:+86755 26020111 Fax:+86755 35377118\9










Test Report Number: SZHH01490023

Tests Conducted
















Test Report Number: SZHH01490023

Tests Conducted











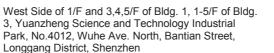


Test Report Number: SZHH01490023

Tests Conducted







深圳市龙岗区坂田街道五和大道北 4012 号元征科技工业园 1 号楼 3、4、5 层及 1 楼西侧半层和 3 号楼整栋 1-5 层











SZHH01490023

中国认可 国际互认 检测 **TESTING CNAS L0327**

Test Report Number:

Tests Conducted



End of report

The statements of conformity reported have considered the decision rule agreed, namely that Intertek have taken account of measurement uncertainty as calculated by Intertek, and applied according to ILAC-G8/09:2019 (Non-binary acceptance based on guard band w = U) except designation from the customer, regulation or test specification.

This report is made solely on the basis of your instructions and/or information and materials supplied by you. It is not intended to be a recommendation for any particular course of action. Intertek does not accept a duty of care or any other responsibility to any person other than the Client in respect of this report and only accepts liability to the Client insofar as is expressly contained in the terms and conditions governing Intertek's provision of services to you. Intertek makes no warranties or representations either express or implied with respect to this report save as provided for in those terms and conditions. We have aimed to conduct the Review on a diligent and careful basis and we do not accept any liability to you for any loss arising out of or in connection with this report, in contract, tort, by statute or otherwise, except in the event of our gross negligence or wilful misconduct.

> Page 12 of 12

1号楼3、4、5层及1楼西侧半层和3号楼整栋1-5层

